

Volunteer Centre

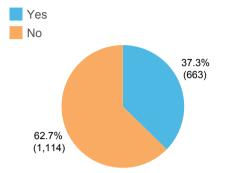
# Volunteering research 2016

This survey was sent to current students and recent alumni of LSE during April 2016. 1777 responses were received.

Ise.ac.uk/VolunteerCentre

# Breakdown of survey respondents

#### Since joining LSE have you undertaken any volunteering? (all respondents)



## Student type

Current	34.8% (491)	65.2% (918)
Graduate	46.7% (172)	53.3% (196)

### Study level



#### Study load

Full time	37.4% (623)	62.6% (1,044)	
Part time	31.3% (21)	68.7% (46)	
Other	44.2% (19)	55.8% (24)	

#### Department (minimum of 10 respondents)

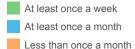
Department	(minimum of	10 respondents)
Geography & Environment		44.9% (48)
Sociology	51.9% (42)	48.1% (39)
Gender Institute	50.0% (11)	50.0% (11)
Social Psychology		56.5% (26)
Law	(56)	58.2% (78)
Government	39.8% (51)	60.2% (77)
Institute of Public Affairs		60.5% (23)
International Development		61.0% (36)
Economic History		61.4% (27)
Statistics	37.9% (25)	62.1% (41)
Economics	37.5% (57)	62.5% (95)
European Institute		63.8% (37)
Media & Communications		64.9% (37)
Mathematics	34.9% (15)	65.1% (28)
Social Policy	34.5% (41)	65.5% (78)
Anthropology	34.1% (15)	65.9% (29)
International Relations		66.0% (70)
Philosophy	33.3% (18)	66.7% (36)
International History		67.1% (47)
Management	31.4% (61)	68.6% (133)
Accounting	30.0% (30)	70.0% (70)
Finance	8.0% (4)	92.0% (46)

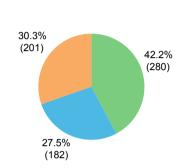
#### Nationality (top 20 from LSF population)

Nationality (top 20 from LSE population)			Undergraduate study year		
Malaysian	63.3% (31)	36.7% (18)	study	yea	
Hong Kong	60.7% (17)	39.3% (11)		41.1% (72)	48.4% (89)
Canadian	60.0% (27)	40.0% (18)			
Dutch	46.7% (7)	53.3% (8)			
British	44.8% (168)	55.2% (207)			
Pakistani	42.9% (6)	57.1% (8)			
Singaporean	39.7% (25)	60.3% (38)	63.6% (124)		
German	38.9% (49)	61.1% (77)			
American	38.3% (54)	61.7% (87)			
Indian	36.4% (20)	63.6% (35)			51.6% (95)
French	35.3% (36)	64.7% (66)			
Thai	33.3% (2)	66.7% (4)			
Japanese	33.3% (4)	66.7% (8)			
Greek	30.8% (8)	69.2% (18)			
Russian	29.4% (5)	70.6% (12)			
Italian	28.8% (23)	71.3% (57)	36.4%		
Chinese	27.1% (36)	72.9% (97)	(71)		
Australian	22.2% (4)	77.8% (14)			
South Korean	20.8% (5)	79.2% (19)			
Turkish	11.1% (2)	88.9% (16)	1	2	3

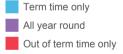
## Respondents who have volunteered while at LSE

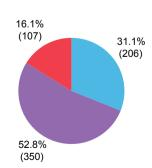
#### How often do you volunteer?



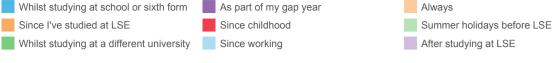


#### When do you volunteer?





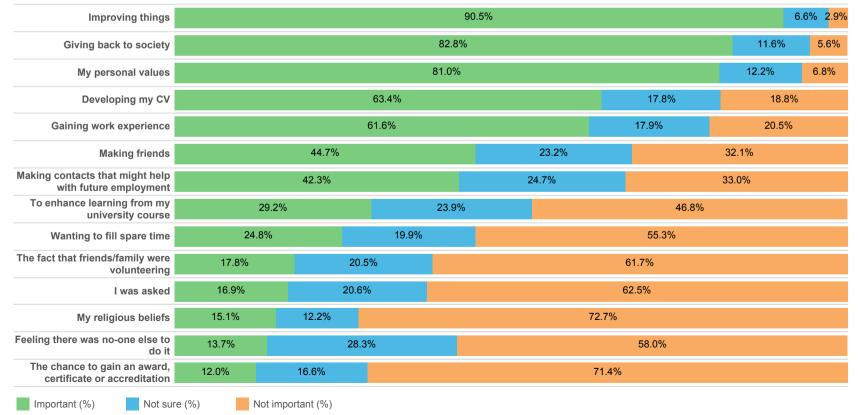
## When did you first get involved with volunteering?



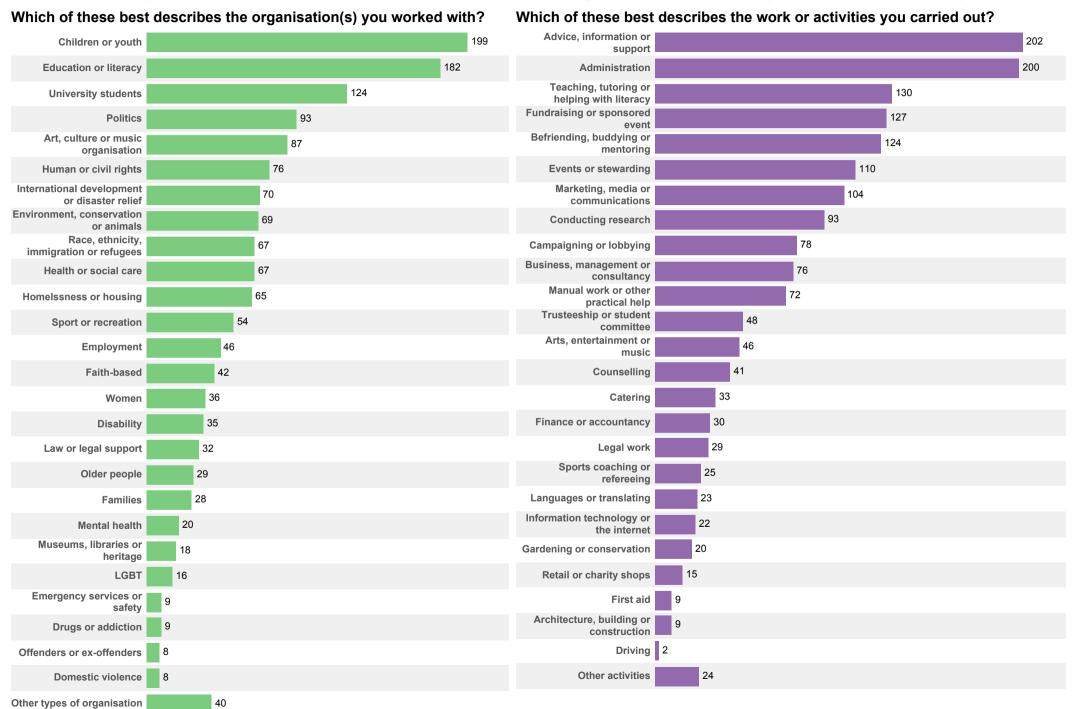


Other answer

## Can you indicate which of the following were important to you as reasons for starting volunteering?

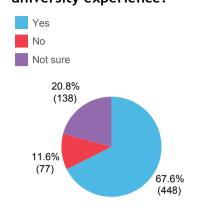


## Respondents who have volunteered at LSE: organisations and types of volunteering

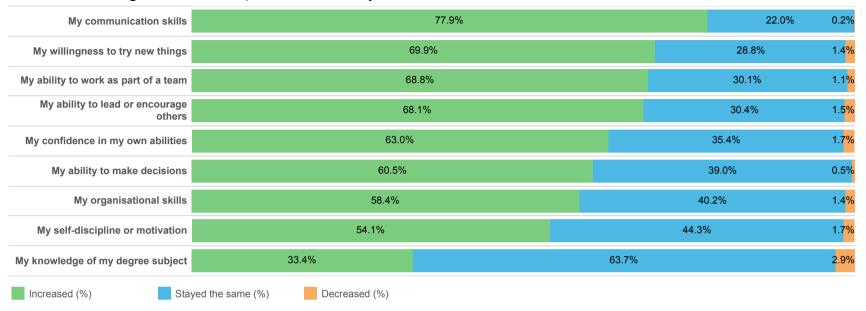


# Respondents who have volunteered at LSE: impact of volunteering

Has volunteering during your time at LSE improved your university experience?

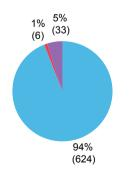


Has volunteering during your Have the following skills increased, decreased or stayed the same?

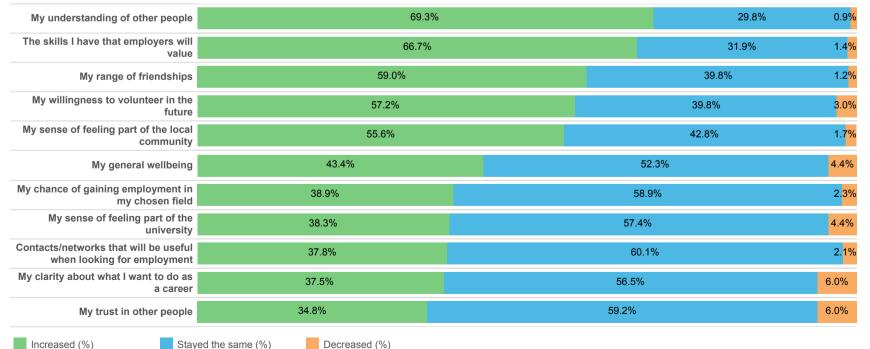


#### Would you recommend volunteering to a friend?



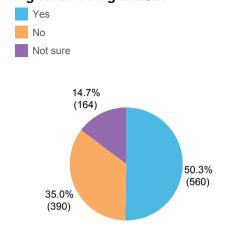


#### Have the following increased, decreased or stayed the same?

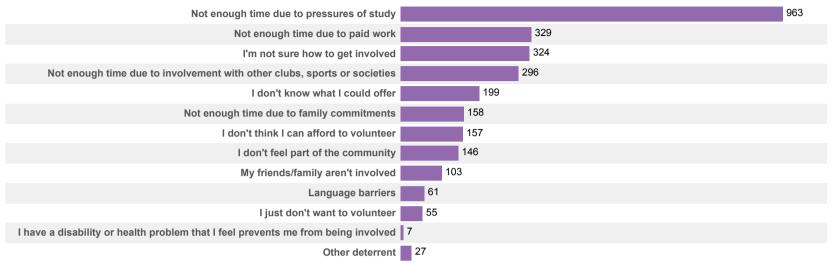


# Respondents who haven't volunteered since studying at LSE

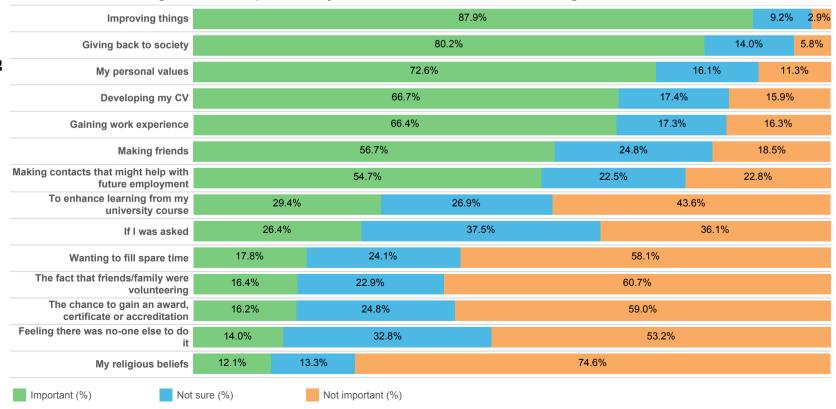
Have you considered volunteer ing since being at LSE?



Have you considered volunteer- Are there any reasons that have put you off volunteering?

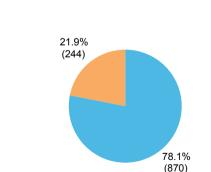


#### Which of the following would be important to you as reasons to start volunteering?



Did you volunteer before coming to LSE?

Yes No



# What could the LSE do to encourage you to volunteer more in the future?

